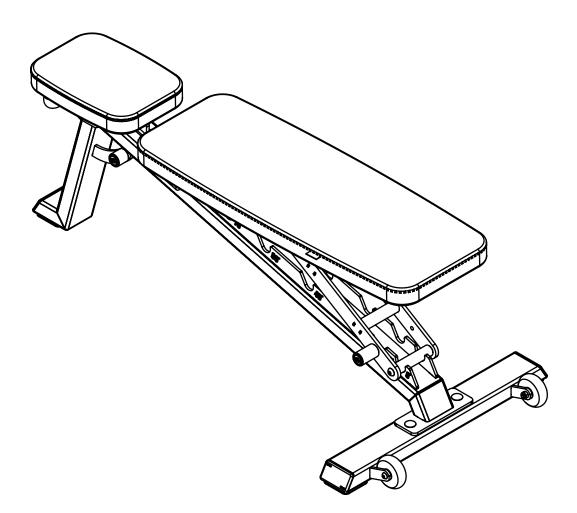
ELEIKO ADJUSTABLE BENCH

Art. no. 3080001





READ BEFORE INSTALLATION AND USE

CAUTION

The equipment must be installed and used in a place whose access and supervision are specifically controlled by the owner.

Be sure to install the equipment on a stable base and properly level the equipment. ELEIKO recommends that all equipment is secured to floor and installed by a licensed contractor or an ELEIKO-installer.

SAFETY INSTRUCTIONS

It is the responibility of the purchaser of ELEIKO products to instruct all users and supervising personnel on proper usage of the equipment.

1. All included warnings (labels) and instructions MUST be read before the use of any ELEIKO-equipment. Use each equipment as it is intended for.

2. A user MUST get a medical examination and proper instructions before the use of any ELEIKO-equipment.

3. DO NOT let anyone, under any cuircumstances, use equipment that appears to be damaged. Do not try to repair any equipment before consulting an ELEIKO technician.

4. DO NOT replace the components of ELEIKO-equipment with other none ELEIKOequipment (magnetic safety pin, frames, bars), do not improvise. If there are any doubts consult an ELEIKO representative prior to any intervention.

5. DO NOT overload the equipment and DO NOT try to exceed personal strength levels.

6. Keep children under the age of 14 away from the equipment and teenagers must be supervised.

7. DO NOT remove any safety labels from the ELEIKO-equipment. ELEIKO is not responsible if a label is removed. Replace damaged labels immediately.

PREVENTITIVE MAINTENANCE & INSPECTIONS

WEEKLY:

Clean the surfaces on frames and tubes from dust and dirt. Check that all bolts between parts, walls, floors are properly tightened, according to recommendations.

WARRANTY

All products manufactured by ELEIKO Inc. are warranted to the original purchaser to be free from defects in workmanship and / or materials under normal use as follows: 5 years on welds on structural frame (NOT on moving parts)

ADDITIONAL INFORMATION

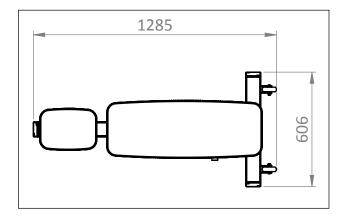
This equipment is for indoor use only.



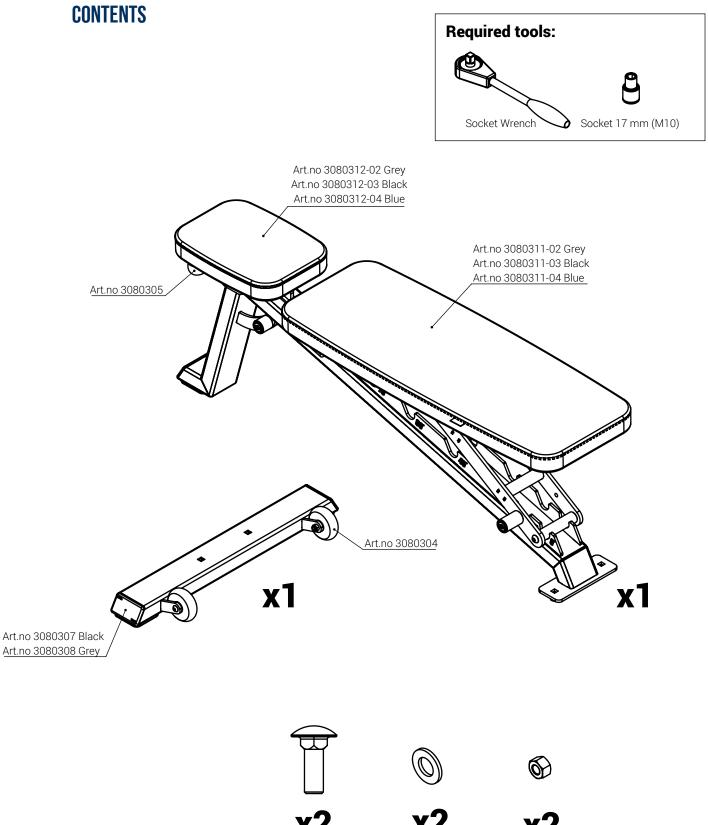
PRODUCT SPECIFICATIONS

Product weight	35 kg / 62 lbs
Max user weight	
Max training weight	350 kg / 441 lbs
Dimensions (L x W x H)	1285 x 606 x 435 mm / 51" x 24" x 17"

FOOTPRINT AREA







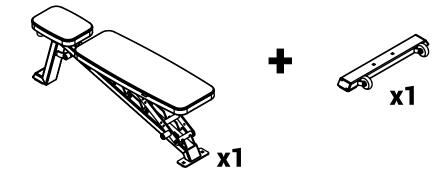
M10x30 DIN 603 Art.no 3080335

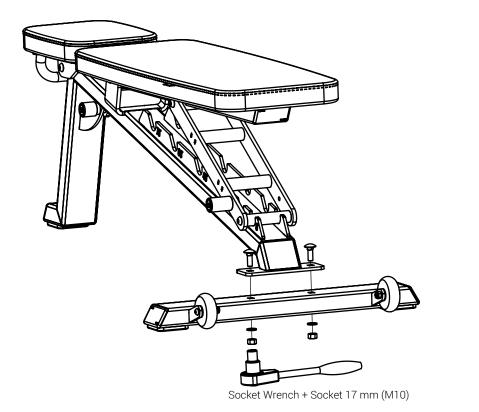
XZ M10 Washer DIN 9021 Art.no 3080331

XZ M10 Nut DIN 985 Art.no 3080330













M10 Washer DIN 9021 Art.no 3080331

x2 O) M10 Nut

DIN 985 Art.no 3080330

